

Freebie

Directions

Creating sight word centers has never been so easy! Just type your words into the boxes below and watch the pages automatically generate themselves. If you need more words than there are boxes, just fill the form out, print, and then fill it again with the missing words.

You can type words up to 7 letters. Please note that the letters m and w will take up the space of 2 letters.


Centers that use only 6 words will require you to type in the words on the directions page of that center.

Type your words:

Note: You will only be able to edit this document if you open it with ADOBE. Make sure that you do not open it in your internet browser or preview!

I Can:


I. Roll the dice.

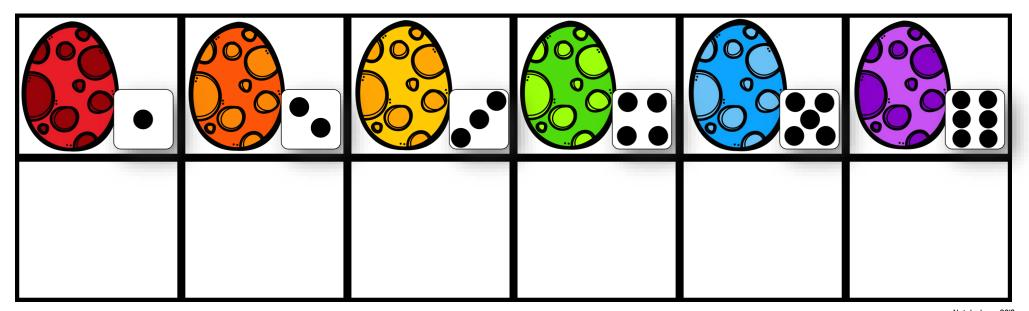


2. Read the word.




2. Color the word.





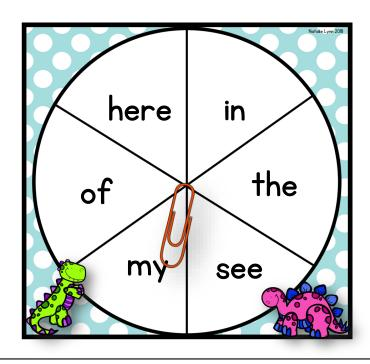
Natalie Lynn 2018



Son & Cover

I Can:

I. Spin a word.

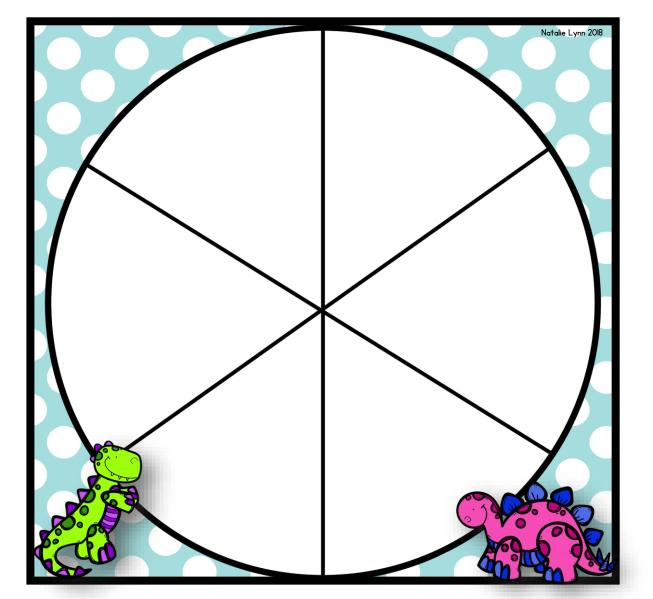


2. Cover that word.




If you're playing as a game, the person with the most spots covered in the end wins.





Spin and Cover Spinner







I hope you enjoy your purchase! If you do, don't forget to leave feedback to earn credits towards future purchases.

Terms of Use

- Every page in this product is copyrighted.
- You may not copy or distribute any part of this product.
- Your purchase is for single-classroom use. If you intend to use it in multiple classrooms, additional licenses are available at a discounted price.



You may mention this product or its use on social media.
Please provide credit back to my store.

Thank you to these dip at ists!

This product would not be possible without the hard work of these amazing clip artists!



































